

General Description

QPQ1065 is a 1616.0 – 1626.5 MHz compact Iridium Band Pass Filter. This TC-SAW filter also has excellent power handling capability for low power transmitters.

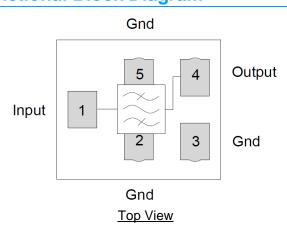
Housed in a 1.4 x 1.2 mm laminate with over mold package, this device allows for a compact and cost-effective solution for Iridium applications.

No matching components are required, making the PCB design and implementation easy.



1.4 X 1.2 X 0.84 mm

Functional Block Diagram



Pin Configuration - Single Ended

Pin No.	Label
1	RF Input (1)
2, 3, 5	Ground
4	RF Output (1)

(1) Blocking capacitors are required on any ports where a DC voltage may be present.

Product Features

- Frequency: 1616.0 1626.5 MHz
- No matching required for operation at 50Ω
- High Rejection
- Laminate with Over Mold Surface Mount Package (SMP)
- Small Size: 1.4 x 1.2 x 0.84mm

Performance is typical across frequency. Please reference electrical specification table and data plots for more details.

Applications

- General purpose Iridium
- · Communication Systems

Ordering Information

Part No.	Description		
QPQ1065TR7	7" Taped Reel with 2500 pieces		
QPQ1065EVB01	Evaluation board		



Absolute Maximum Ratings

Parameter	Rating
Storage Temperature	-55 to 125°C
Operation Temperature	-55 to 105°C
RF Input Power ⁽¹⁾ - Test conditions: PW = 500ms; DC = 50% @ +25 °C	31.5 dBm

Exceeding any one or a combination of the Absolute Maximum Rating conditions may cause permanent damage to the device. Extended application of Absolute Maximum Rating conditions to the device may reduce device reliability.

Minimum Lifetime Ratings

Conditions	Rating
RF Input Power (1) @ Pin 1 (RFIN Port)	>10 years @ +105C

⁽¹⁾ Input Power: CW, 24 dBm

Electrical Specifications (1,2)

Iridium Band Pass Filter							
Parameter (3)	Conditions Min Typical (4) Max U				Units		
Center Frequency	1616.0 - 1626.5 MHz	-	1621.25	-	MHz		
Lower 2.5 dB Passband Edge	Relative to 0 dB	-	-	1616.0	MHz		
Upper 2.5 dB Passband Edge	Relative to 0 dB	1626.5	-	-	MHz		
Maximum Insertion Loss	1616.0 - 1626.5 MHz	-	1.5	2.5	dB		
Amplitude Variation (p-p)	1616.0 - 1626.5 MHz	-	0.4	1.0	dB		
Group Delay	@ 1621.25 MHz	-	23.6	26	ns		
Group Delay Variation (p-p)	1616.0 - 1626.5 MHz	-	4.9	12	ns		
Abodute Attenuation	10 - 1543.25 MHz	35	45	-			
Absolute Attenuation	1560.42 – 1590.42 MHz	32	35	-	dB		
(Relative to 0 dB)	1699.25 - 2500 MHz	35	44	-	7		
Input VSWR	1616.0 - 1626.5 MHz	-	-	2.1:1	-		
Output VSWR	1616.0 - 1626.5 MHz	-	-	2.1:1	-		
Nominal Impedance (5)	Single Ended	-	50	-	Ohm		


Notes:

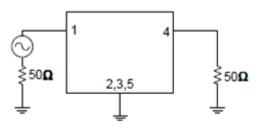
- 1. All specifications are based on the Qorvo schematics for the reference designs shown on page 3.
- 2. In production, devices will be tested at room temperature to a guard banded specification to ensure electrical compliance over temperature.
- Electrical margin has been built into the design to account for the variations due to temperature drift and manufacture tolerances.
- 4. Typical values are based on average measurements at room temperature on pcb. (25 °C ±5 °C)
- 5. Optimum impedance to achieve the performance shown.

⁽¹⁾ Input Power for both Input & Output ports



Evaluation Board – QPQ1065-EVB





Notes: Blocking capacitors are required on any RF ports where a DC voltage may be present.

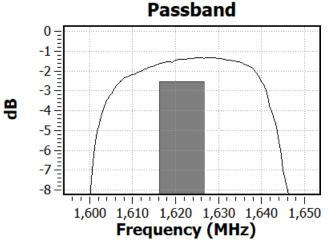
Bill of Material - QPQ1065-EVB

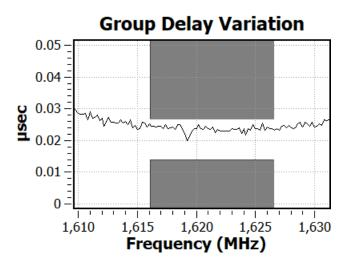
Reference Des.	Value	Description	Manuf.	Part Number
DUT	-	1616.0 - 1626.5 Iridium SAW Filter	Qorvo	QPQ1065
SMA	-	SMA connector	Various	
PCB	-	Printed Circuit Board	Various	

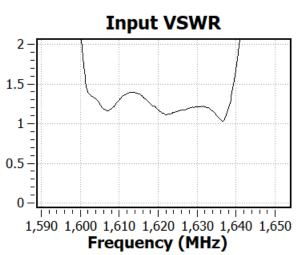


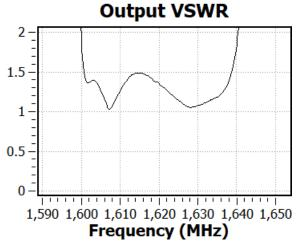
Typical Performances

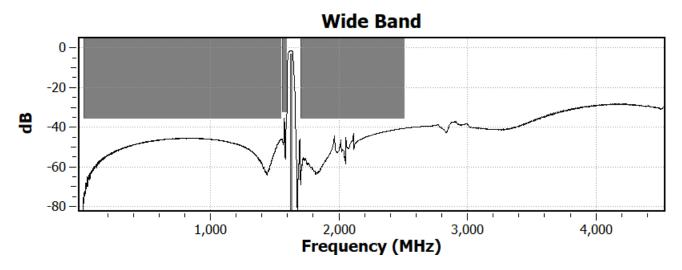
Test conditions unless otherwise noted: Temp = +25 °C, 50 Ω system







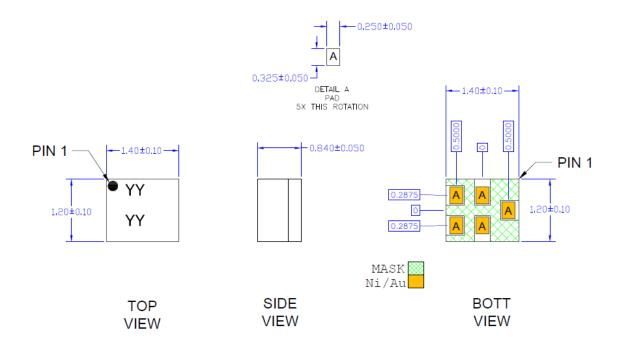






Package Marking and Dimensions

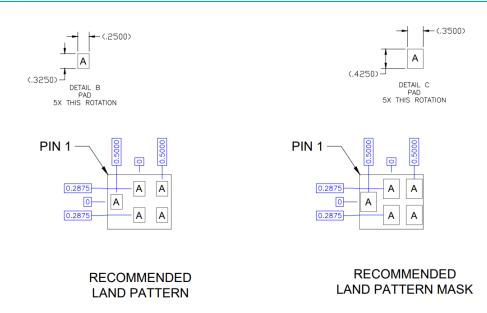
Marking: Trace Code - YYYY



Notes:

- 1. All dimensions are in millimeters. Angles are in degrees.
- 2. The terminal #1 identifier and terminal numbering conform to JESD 95-1 SPP-012

PCB Mounting Pattern



Notes:

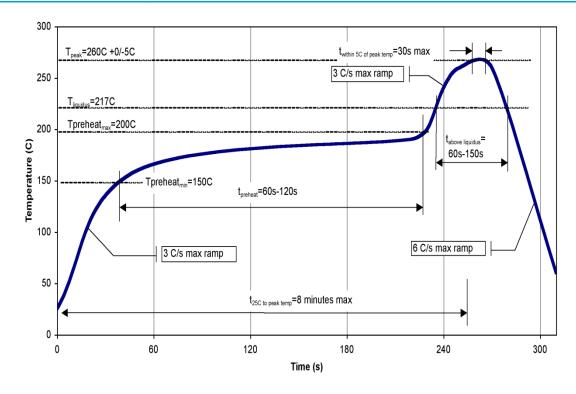
1. All dimensions are in millimeters. Angles are in degrees. .



Assembly Notes

- 1. Compatible with both Lead-free solder (260°C peak reflow temperature) and tin/lead (245°C peak reflow temp.) soldering processes.
- 2. Contact plating: ENEPIG

Recommended Soldering Profile





Handling Precautions

Parameter	Rating	Standard	
ESD – Human Body Model (HBM)	Class 1C	ESDA / JEDEC JS-001	Caution!
ESD - Charged Device Model (CDM)	Class C3	ESDA/JEDEC JS-002	ESD-Sensitive Device
MSL – Moisture Sensitivity Level	Level 3	IPC/JEDEC J-STD-020	

RoHS Compliance

This part is compliant with 2011/65/EU RoHS directive (Restrictions on the Use of Certain Hazardous Substances in Electrical and Electronic Equipment) as amended by Directive 2015/863/EU.

This product also has the following attributes:

- Lead Free
- Halogen Free (Chlorine, Bromine)
- Antimony Free
- TBBP-A (C₁₅H₁₂Br₄O₂) Free
- SVHC Free
- PFOS Free

Contact Information

For the latest specifications, additional product information, worldwide sales and distribution locations:

Web: <u>www.qorvo.com</u>
Tel: 1-844-890-8163

Email: customer.support@qorvo.com

Important Notice

The information contained herein is believed to be reliable; however, Qorvo makes no warranties regarding the information contained herein and assumes no responsibility or liability whatsoever for the use of the information contained herein. All information contained herein is subject to change without notice. Customers should obtain and verify the latest relevant information before placing orders for Qorvo products. The information contained herein, or any use of such information does not grant, explicitly or implicitly, to any party any patent rights, licenses, or any other intellectual property rights, whether with regard to such information itself or anything described by such information. THIS INFORMATION DOES NOT CONSTITUTE A WARRANTY WITH RESPECT TO THE PRODUCTS DESCRIBED HEREIN, AND QORVO HEREBY DISCLAIMS ANY AND ALL WARRANTIES WITH RESPECT TO SUCH PRODUCTS WHETHER EXPRESS OR IMPLIED BY LAW, COURSE OF DEALING, COURSE OF PERFORMANCE, USAGE OF TRADE OR OTHERWISE, INCLUDING THE IMPLIED WARRANTIES OF MERCHANTABILITY AND FITNESS FOR A PARTICULAR PURPOSE.

Without limiting the generality of the foregoing, Qorvo products are not warranted or authorized for use as critical components in medical, lifesaving, or life-sustaining applications, or other applications where a failure would reasonably be expected to cause severe personal injury or death.

Copyright 2023 © Qorvo, Inc. | Qorvo is a registered trademark of Qorvo, Inc.